
FUNDING FOR SENIORS NOT KEEPING PACE

From 1980 to 2015

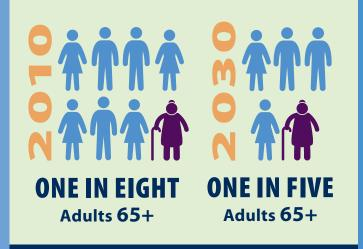
86%
POPULATION
INCREASE
ADULTS 65+

64%
FUNDING
DECREASE
AOA FUNDING

Current Funding Levels Unable to Meet Increased Need



Percent of Seniors Continues to Grow



© 2015 www.NASUAD.org

AGING SERVICES UNABLE TO MEET DEMAND



If these trends continue...*



AGING IN PLACE IS COST EFFECTIVE

Annual Facility Care Costs




Annual Home and Community Care Costs



OLDER AMERICANS ACT SERVICES

Helps Seniors Stay at Home



MORE NEEDS TO BE DONE TO KEEP SENIORS HEALTHY



DENTAL CARE

16% of seniors have no natural teeth 800,000 ER visits for dental conditions per year NO Medicare coverage for dental care

MU Medicare coverage for dental card

COST OF FALL-RELATED INJURIES



F \$60 E BILLION E 2020



1 in 6 Seniors are threatened by hunger

© 2015 www.NASUAD.org



National Association of States United for Aging and Disabilities 1201 15th Street NW, Suite 350 Washington, DC 20005 Phone: 202-898-2578 www.nasuad.org www.hcbs.org

Stay informed with us on:





2015 PROFILE OF OLDER AMERICANS

35% of

older women

live alone

11.4% of seniors are abused, neglected, and/or exploited annually

1 in 6 seniors are threatened by hunger

4.2 million live in poverty

80% have at least one chronic condition 50% have at least two

21% are Minorities

9% African American7% Hispanic

9.6 million
4% Asian or Pacific Islander seniors receive both Medicare and Medicaid benefits

5% of the labor force are older adults

Median income \$27,707 males \$15,362 females

518,000 have primary responsibility for grandchildren



SOURCES: AoA, www.ot/Aging_Statistics/Profile/index.aspx; National Foundation to End Senior Hunger, www.nfesh.org/cgi-bin/download.cgi; ACL, http://www.acl.gov/About_ACL/Budget/docs/FY2014_ACL_CJ.pdf; http://kff.org/medicare/state-indicator/dual-eligible-beneficiaries/; http://kff.org/medicaid/state-indicator/duals-as-a-of-medicare-beneficiaries/)

© 2015 www.NASUAD.org

SOURCES:

FUNDING FOR SENIORS NOT KEEPING PACE

- NASUAD Calculation(s) based on AoA, www.aoa.gov/AoARoot/Aging_Statistics/ future_growth/future_growth.aspx, CRS, http://assets.opencrs.com/rpts/ RL32437_20040618.pdf and AoA, www.aoa.gov/AoARoot/About/Budget/DOCS/ FY_2013_AoA_CJ_Feb_2012.pdf
- AoA, www.aoa.gov/AoARoot/Aging_Statistics/future_growth/future_growth. aspx

AGING SERVICES UNABLE TO MEET DEMAND

- AoA, http://agidnet.org/DataGlance/Pop_State/
- AoA, http://agidnet.org/DataGlance/SPR/
- AoA, www.aoa.gov/AoARoot/Aging_Statistics/future_growth/future_growth.

 aspx
- NASUAD Calculation(s) based on CRS, http://assets.opencrs.com/rpts/ RL32437_20040618.pdf and AoA, www.aoa.gov/AoARoot/About/Budget/DOCS/ FY_2013_AoA_CJ_Feb_2012.pdf

AGING IN PLACE IS COST EFFECTIVE

- KFF, http://www.kff.org/medicaid/upload/7576-02.pdf
- MetLife, www.metlife.com/mmi/research/2012-market-survey-long-term-carecosts.html#keyfindings
- KFF, http://www.kff.org/medicaid/upload/7720-06.pdf

OAA SERVICES HELP SENIORS AGE IN PLACE

- AARP, assets.aarp.org/rgcenter/ppi/liv-com/aging-in-place-2011-full.pdf
- ACL, http://www.acl.gov/About_ACL/Budget/docs/FY2014_ACL_CJ.pdf

MORE NEEDS TO BE DONE TO KEEP SENIORS HEALTHY

- http://cdnfiles.americashealthrankings.org/SiteFiles/Reports/2015_Am_Health_ Ranking.pdf
- http://www.ncoa.org/press-room/fact-sheets/falls-prevention-fact-sheet.
 html?referrer=http://www.ncoa.org/press-room/fact-sheets/healthy-aging-fact-sheet.html?referrer=https://www.google.com/
- http://www.nasuad.org/sites/nasuad/files/State%20of%20Senior%20 Hunger%20in%20America%202013%20print%20copy.pdf

AGING IN AMERICA

We Can Do Better



